KUMBAKONAM - 612 001

Affiliated to Bharathidasan University
DST - CURIE Sponsored Institution
IV Cycle of Accreditation







CRITERION I - CURRICULAR ASPECTS

1.4 Feedback System

1.4.2 Feedback Analysis Reports

2023-2024

- Students
- Alumni
- Teachers
- Employers

GOVERNMENT COLLEGE FOR WOMEN (AUTONOMOUS) KUMBAKONAM

INTERNAL QUALITY ASSURANCE CELL

SUBMITTED TO THE PRINCIPAL

The feedback collected from different stakeholders was analyzed and the analysis report has been submitted to you for your kind attention and further action.

IQAC Co-Ordinator

Co-ordinator
Internal Quality Assurance Cell (IQAC)
Govt. Cellege for Women (A)
Kumbakonam- 612 001

KUMBAKONAM - 612 001





0435 - 2401391

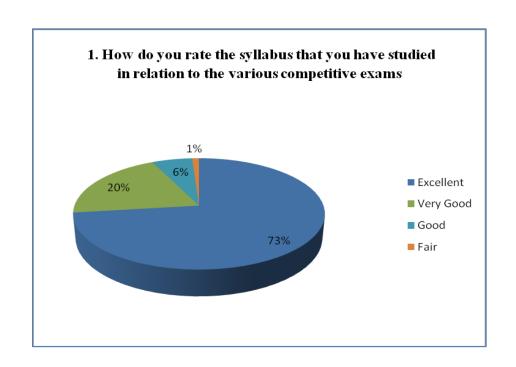
Estd. 1963



STUDENTS FEEDBACK REPORT

1. How do you rate the syllabus that you have studied in relation to the various competitive exams?

Attributes	Percentage of responses
Excellent	73%
Very Good	20%
Good	6%
Fair	1%



KUMBAKONAM - 612 001





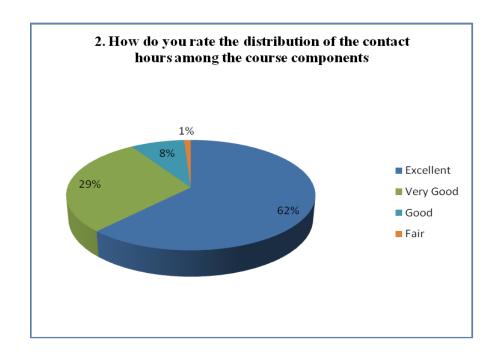
3 0435 – 2401391

Estd. 1963

principal@gcwk.ac.in

2. How do you rate the distribution of the contact hours among the course components?

Attributes	Percentage of responses
Excellent	62%
Very Good	29%
Good	8%
Fair	1%



KUMBAKONAM - 612 001





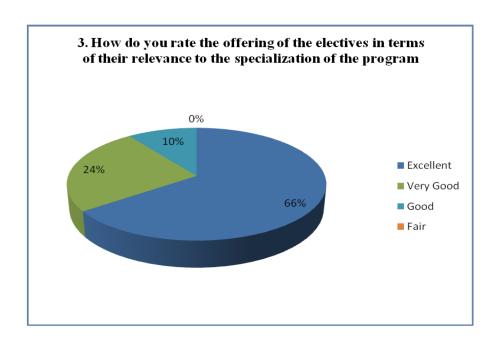
6 0435 – 2401391

Estd. 1963

principal@gcwk.ac.in

3. How do you rate the offering of the electives in terms of their relevance to the specialization of the program?

Attributes	Percentage of responses
Excellent	66%
Very Good	24%
Good	10%
Fair	0%



KUMBAKONAM - 612 001





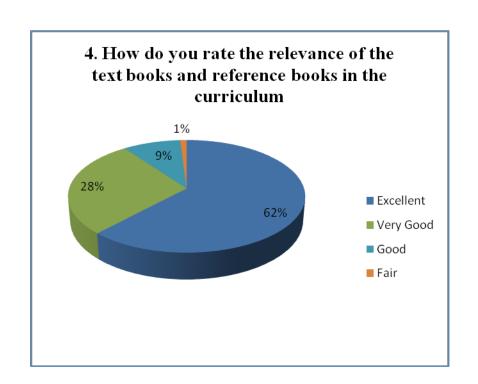
4 0435 – 2401391

Estd. 1963

principal@gcwk.ac.in

4. How do you rate the relevance of the text books and reference books in the curriculum?

Attributes	Percentage of responses
Excellent	62%
Very Good	28%
Good	9%
Fair	1%



KUMBAKONAM - 612 001



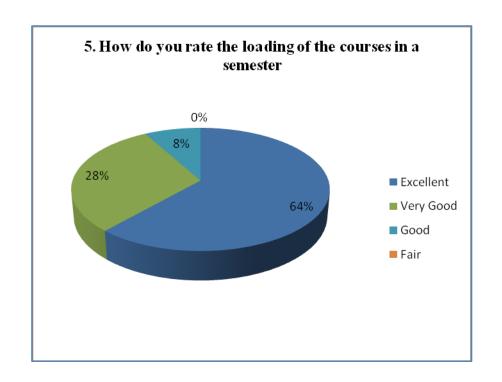


4 0435 – 2401391



5. How do you rate the loading of the courses in a semester?

Attributes	Percentage of responses
Excellent	64
Very Good	28
Good	8
Fair	0



KUMBAKONAM - 612 001



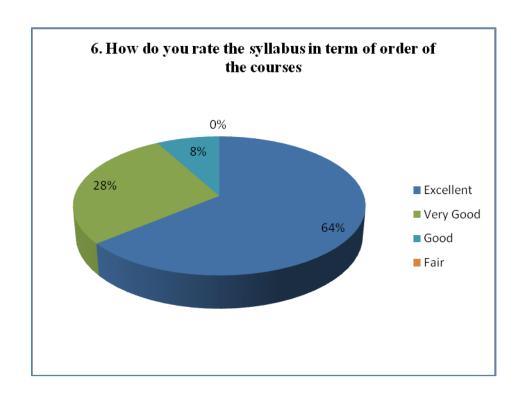


6 0435 – 2401391



6. How do you rate the syllabus in term of order of the courses?

Attributes	Percentage of responses
Excellent	64
Very Good	28
Good	8
Fair	0



KUMBAKONAM - 612 001



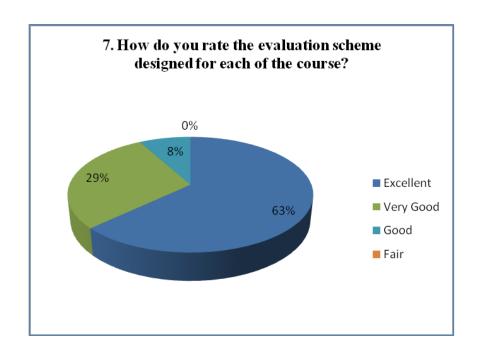


6 0435 – 2401391



7. How do you rate the evaluation scheme designed for each of the course?

Attributes	Percentage of responses
Excellent	63%
Very Good	29%
Good	8%
Fair	0



KUMBAKONAM - 612 001



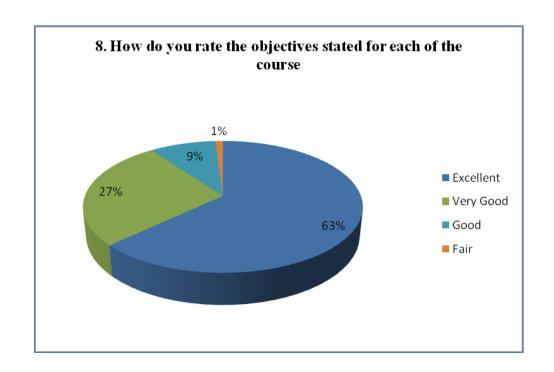


4 0435 – 2401391

principal@gcwk.ac.in

8. How do you rate the objectives stated for each of the course?

Attributes	Percentage of responses
Excellent	63%
Very Good	27%
Good	9%
Fair	1%



KUMBAKONAM - 612 001



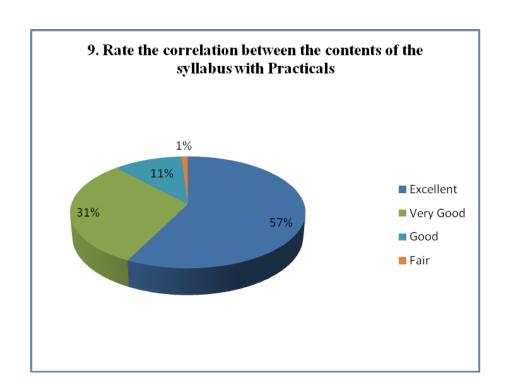


4 0435 – 2401391



9. Rate the correlation between the contents of the syllabus with Practicals

Attributes	Percentage of responses
Excellent	57%
Very Good	31%
Good	11%
Fair	1%



KUMBAKONAM - 612 001





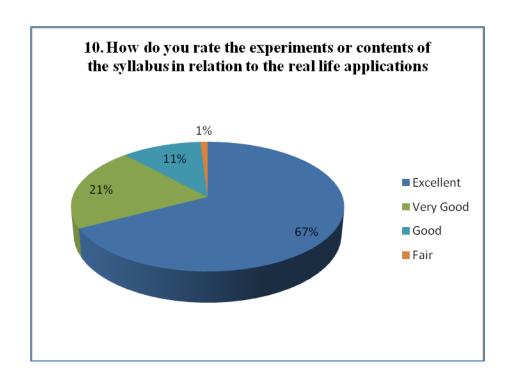
4 0435 – 2401391

Estd. 1963

principal@gcwk.ac.in

10. How do you rate the experiments or contents of the syllabus in relation to the real life applications?

Attributes	Percentage of responses
Excellent	67%
Very Good	21%
Good	11%
Fair	1%



KUMBAKONAM - 612 001





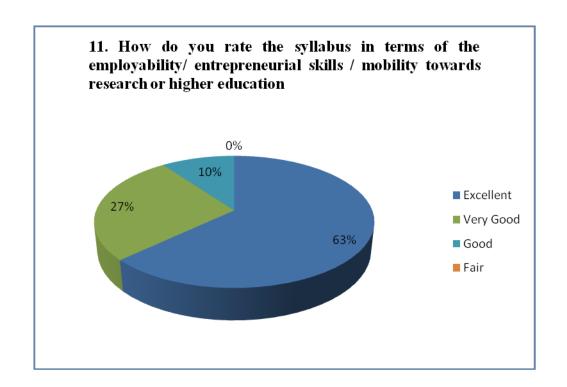
4 0435 – 2401391

Estd. 1963

principal@gcwk.ac.in

11. How do you rate the syllabus in terms of the employability/ entrepreneurial skills / mobility towards research or higher education?

Attributes	Percentage of responses
Excellent	63
Very Good	27
Good	9
Fair	0



KUMBAKONAM - 612 001





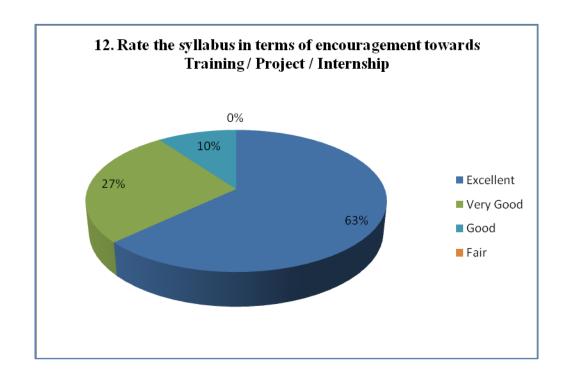
4 0435 – 2401391

Estd. 1963

principal@gcwk.ac.in

12. Rate the syllabus in terms of encouragement towards Training / Project / Internship

Attributes	Percentage of responses
Excellent	63%
Very Good	27%
Good	10%
Fair	0



KUMBAKONAM - 612 001





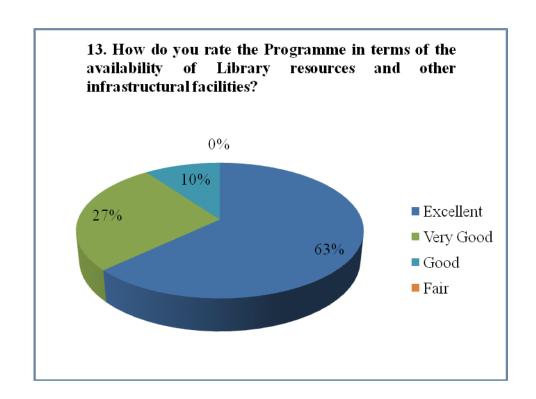
4 0435 – 2401391

Estd. 1963

principal@gcwk.ac.in

13. How do you rate the Programme in terms of the availability of Library resources and other infrastructural facilities?

Attributes	Percentage of responses
Excellent	63%
Very Good	27%
Good	10%
Fair	0



KUMBAKONAM - 612 001






3 0435 – 2401391

Estd. 1963



14. How do you rate the Programme in terms of the delivery of Soft skills, Bridge Courses, Spoken English and other Skills (only for UG Students)

Attributes	Percentage of responses
Excellent	62
Very Good	28
Good	9
Fair	1



KUMBAKONAM - 612 001





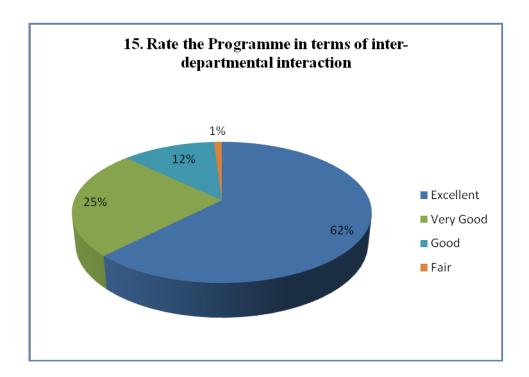
4 0435 – 2401391



15. Rate the Programme in terms of inter-departmental interaction

Estd. 1963

Attributes	Percentage of responses
Excellent	62%
Very Good	25%
Good	12%
Fair	1%



Suggestions

• The need for a common curriculum was emphasized by the students.

Co-ordinator Internal Quality Assurance Cell (IQAC) Govt. College for Women (A) Kumbakonam-612 001



Affiliated to Bharathidasan University
DST - CURIE Sponsored Institution
IV Cycle of Accreditation



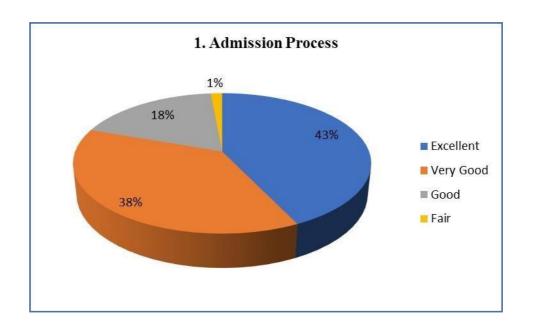
6 0435 – 2401391



ALUMNI FEEDBACK REPORT

1. Admission Process

Attributes	Percentage of responses
Excellent	43%
Very Good	38%
Good	18%
Fair	1%



KUMBAKONAM - 612 001

Affiliated to Bharathidasan University
DST - CURIE Sponsored Institution
IV Cycle of Accreditation

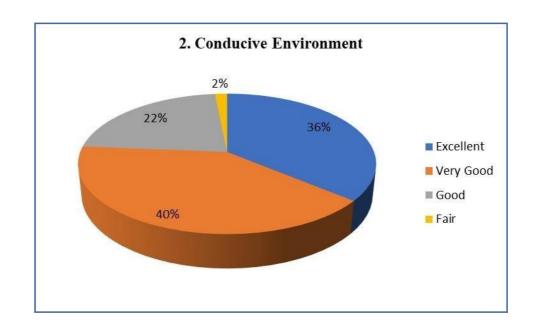


4 0435 – 2401391



2. Conducive Environment

Attributes	Percentage of responses
Excellent	36%
Very Good	40%
Good	22%
Fair	2%



KUMBAKONAM - 612 001

Affiliated to Bharathidasan University
DST - CURIE Sponsored Institution
IV Cycle of Accreditation

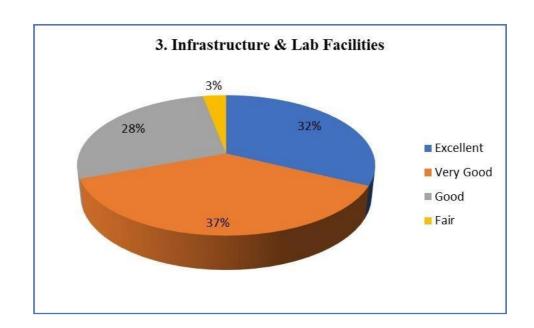


4 0435 – 2401391



3. Infrastructure and Lab Facilities

Attributes	Percentage of responses
Excellent	32%
Very Good	37%
Good	28%
Fair	3%



KUMBAKONAM - 612 001

Affiliated to Bharathidasan University
DST - CURIE Sponsored Institution
IV Cycle of Accreditation

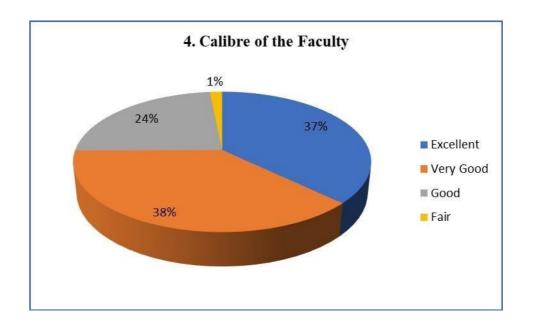


4 0435 – 2401391



4. Calibre of the Faculty

Attributes	Percentage of responses
Excellent	37%
Very Good	38%
Good	24%
Fair	2%



KUMBAKONAM - 612 001

Affiliated to Bharathidasan University
DST - CURIE Sponsored Institution
IV Cycle of Accreditation

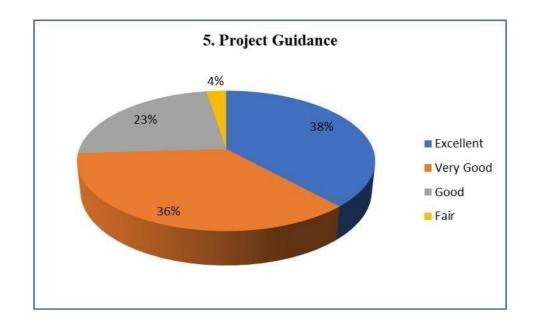


6 0435 – 2401391



5. Project Guidance

Attributes	Percentage of responses
Excellent	38%
Very Good	36%
Good	23%
Fair	3%



KUMBAKONAM - 612 001



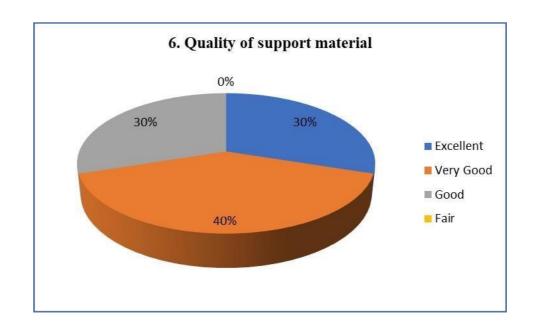


4 0435 – 2401391



6. Quality of support material

Attributes	Percentage of responses
Excellent	30%
Very Good	40%
Good	30%
Fair	0%



KUMBAKONAM - 612 001

Affiliated to Bharathidasan University
DST - CURIE Sponsored Institution
IV Cycle of Accreditation

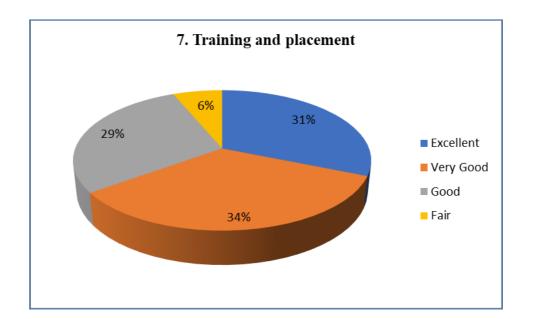


6 0435 – 2401391



7. Training and Placement

Attributes	Percentage of responses
Excellent	31%
Very Good	34%
Good	29%
Fair	6%



KUMBAKONAM - 612 001

Affiliated to Bharathidasan University
DST - CURIE Sponsored Institution
IV Cycle of Accreditation

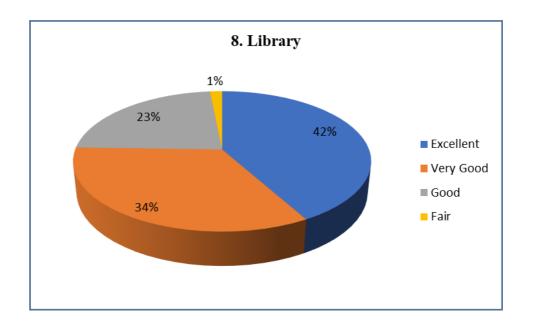


6 0435 – 2401391



8. Library

Attributes	Percentage of responses
Excellent	42%
Very Good	34%
Good	23%
Fair	2%



KUMBAKONAM - 612 001

Affiliated to Bharathidasan University
DST - CURIE Sponsored Institution
IV Cycle of Accreditation

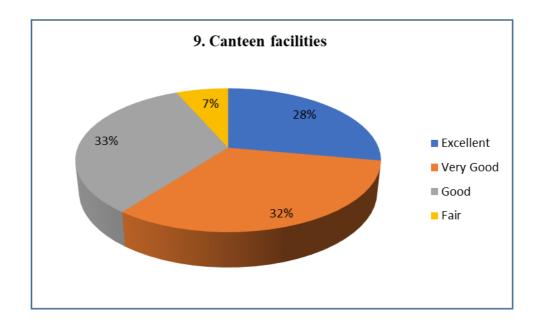


0435 - 2401391



9. Canteen Facilities

Attributes	Percentage of responses
Excellent	28%
Very Good	32%
Good	33%
Fair	7%



KUMBAKONAM - 612 001



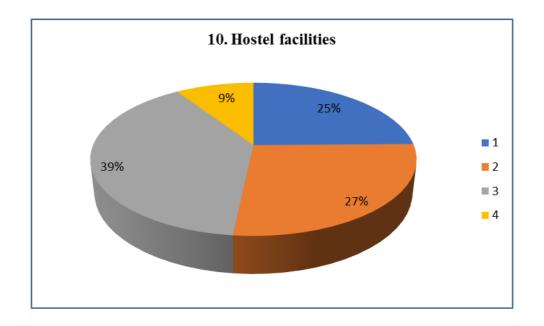


4 0435 – 2401391



10. Hostel Facilities

Attributes	Percentage of responses
Excellent	25%
Very Good	27%
Good	39%
Fair	9%



KUMBAKONAM - 612 001



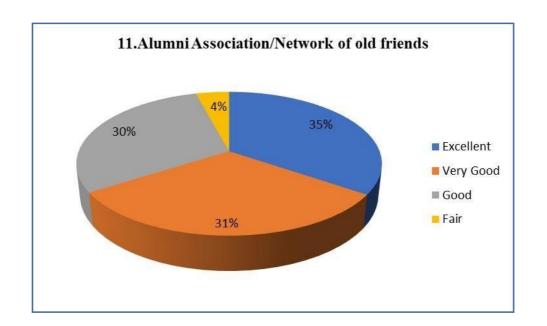


6 0435 – 2401391



11. Alumni Association / Network of old friends

Attributes	Percentage of responses
Excellent	35%
Very Good	31%
Good	30%
Fair	4%



KUMBAKONAM - 612 001





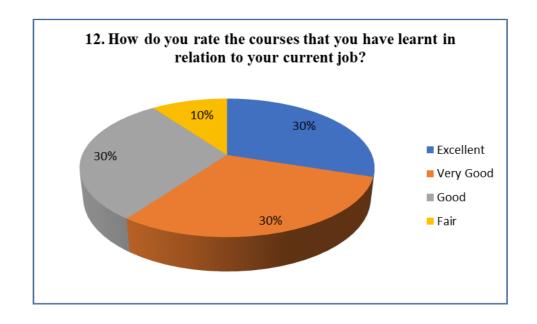
4 0435 – 2401391

Estd. 1963



12. How do you rate the courses that you have learnt in relation to your current job?

Attributes	Percentage of responses
Excellent	30%
Very Good	30%
Good	30%
Fair	10%



KUMBAKONAM - 612 001





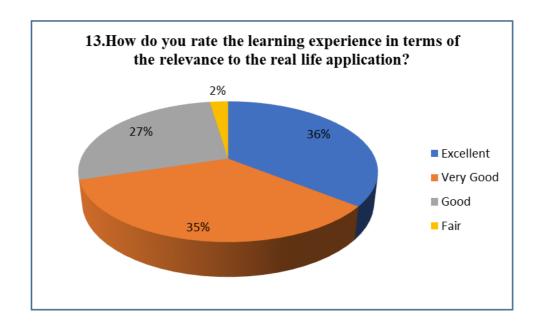
6 0435 – 2401391

Estd. 1963



13. How do you rate the learning experience in terms of the relevance to the real-life application?

Attributes	Percentage of responses
Excellent	36%
Very Good	35%
Good	27%
Fair	2%



KUMBAKONAM - 612 001

Affiliated to Bharathidasan University
DST - CURIE Sponsored Institution
IV Cycle of Accreditation

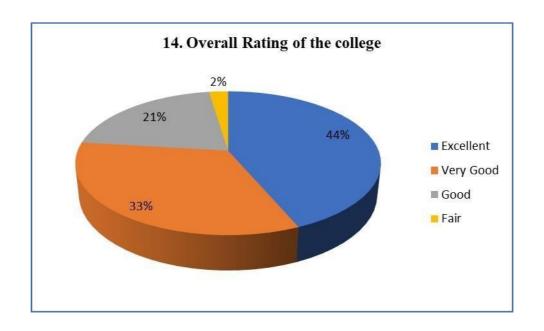


0435 – 2401391



14. Overall Rating of the college

Attributes	Percentage of responses
Excellent	44%
Very Good	33%
Good	21%
Fair	2%









Estd. 1963 0435 – 2401391



Suggestions

- Courses for enhancing employability skills are required.
- I request you to introduce more course for enhancing Employability.
- Though I have completed a UG Degree, I do not get a job due to lack of soft skills.
- Our syllabus should be improved with courses for employability skills.

Co-ordinator
Internal Quality Assurance Cell (IQAC)
Govt. College for Women (A)
Kumbakonam-612 001









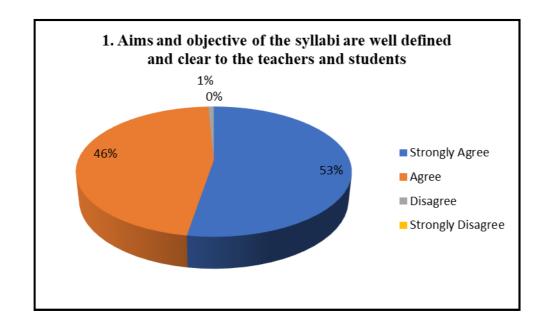
Estd. 1963



TEACHERS FEEDBACK REPORT

1. Aims and objective of the syllabi are well defined and clear to the teachers and students

Attributes	Percentage of responses
Strongly Agree	53%
Agree	46%
Disagree	1%
Strongly Disagree	0%



KUMBAKONAM - 612 001





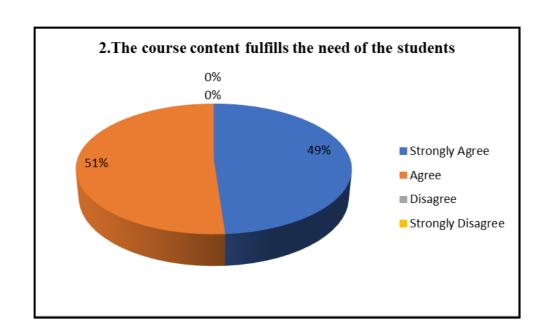






2. The course content fulfills the need of the students

Attributes	Percentage of responses
Strongly Agree	49%
Agree	51%
Disagree	0%
Strongly Disagree	0%



KUMBAKONAM - 612 001





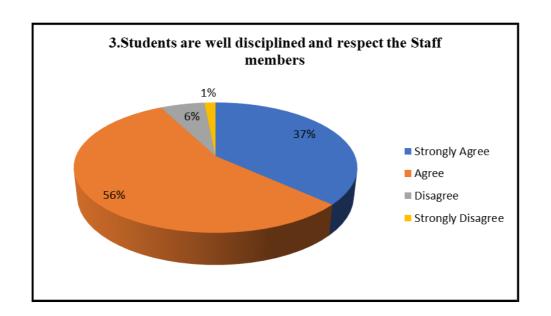






3. Students are well disciplined and respect the Staff members

Attributes	Percentage of responses
Strongly Agree	
	37%
Agree	
	56%
Disagree	
	6%
Strongly Disagree	
	1%



KUMBAKONAM - 612 001





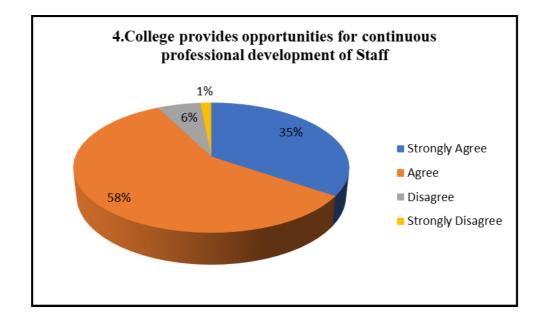
4 0435 – 2401391

Estd. 1963



4. College provides opportunities for continuous professional development of Staff

Attributes	Percentage of responses
Strongly Agree	
	35%
Agree	
	58%
Disagree	
	6%
Strongly Disagree	
	1%



KUMBAKONAM - 612 001



DST - CURIE Sponsored Institution IV Cycle of Accreditation

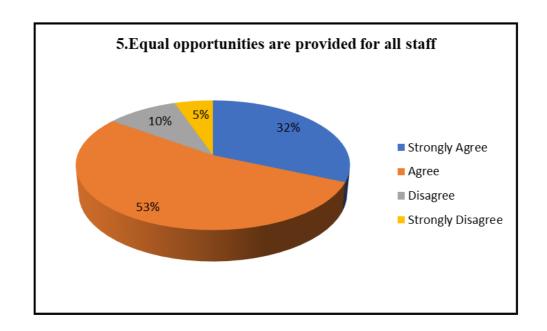






5. Equal opportunities are provided for all staff

Attributes	Percentage of responses
Strongly Agree	
	32%
Agree	
	53%
Disagree	
	10%
Strongly Disagree	
	5%



KUMBAKONAM - 612 001





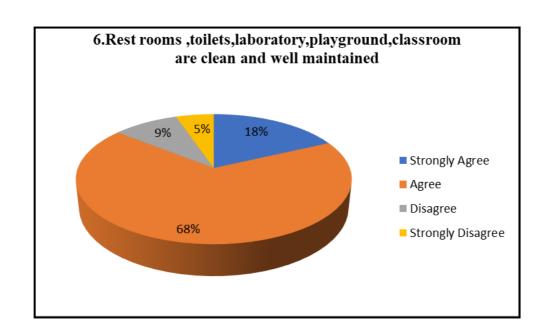
6 0435 – 2401391

Estd. 1963



6. Rest rooms, toilets, laboratory, playground, classroom are clean and well maintained.

Attributes	Percentage of responses
Strongly Agree	
	18%
Agree	
	68%
Disagree	
	9%
Strongly Disagree	
	5%



KUMBAKONAM - 612 001



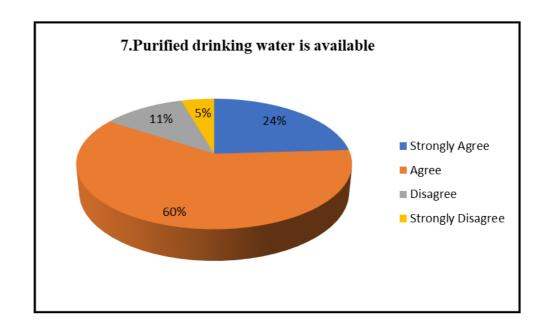


6 0435 – 2401391



7. Purified drinking water is available

Attributes	Percentage of responses
Strongly Agree	
	24%
Agree	
	60%
Disagree	
	11%
Strongly Disagree	
	5%



KUMBAKONAM - 612 001





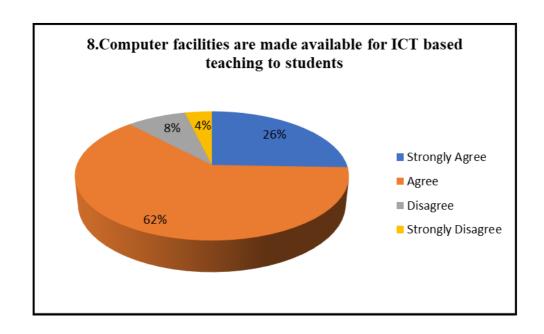
4 0435 – 2401391

Estd. 1963



8. Computer facilities are made available for ICT based teaching to students

Attributes	Percentage of responses
Strongly Agree	
	26%
Agree	
	62%
Disagree	
	8%
Strongly Disagree	
	4%



KUMBAKONAM - 612 001





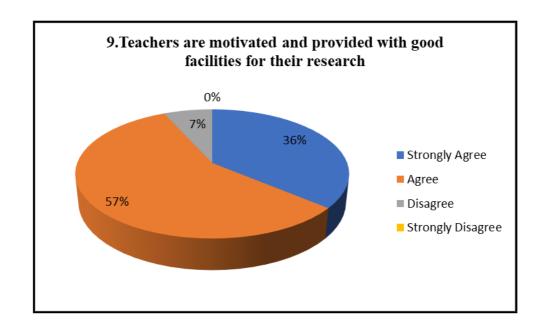
4 0435 – 2401391

Estd. 1963



9. Teachers are motivated and provided with good facilities for their research

Attributes	Percentage of responses
Strongly Agree	
	36%
Agree	
	57%
Disagree	
	7%
Strongly Disagree	
	0%



KUMBAKONAM - 612 001



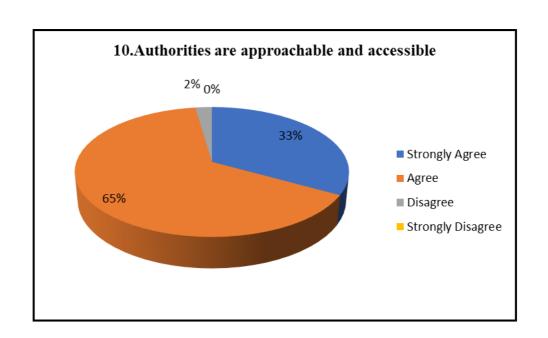


6 0435 – 2401391



10. Authorities are approachable and accessible

Attributes	Percentage of responses
Strongly Agree	
	33%
Agree	
	65%
Disagree	
	2%
Strongly Disagree	
	0%



KUMBAKONAM - 612 001





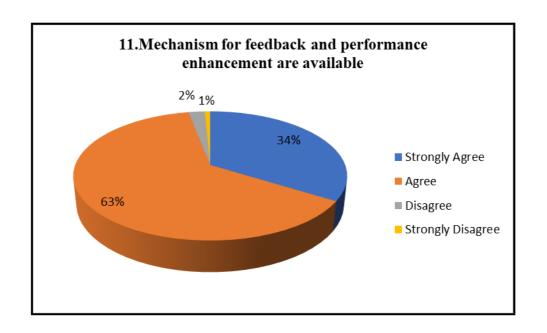
4 0435 – 2401391

Estd. 1963



11. Mechanism for feedback and performance enhancement is available

Attributes	Percentage of responses
Strongly Agree	34%
Agree	63%
Disagree	2%
Strongly Disagree	1%









0435 – 2401391

principal@gcwk.ac.in

Suggestions

- Register our college in IIC.
- Registering our college in IIC should be prioritized.
- IIC Calendar activities should be planned for every academic year.
- In addition, self-driven activities also be conducted IIC banners.

Co-ordinator
Internal Quality Assurance Cell (IQAC)
Govt. College for Women (A)
Kumbakonam-612 001

KUMBAKONAM - 612 001





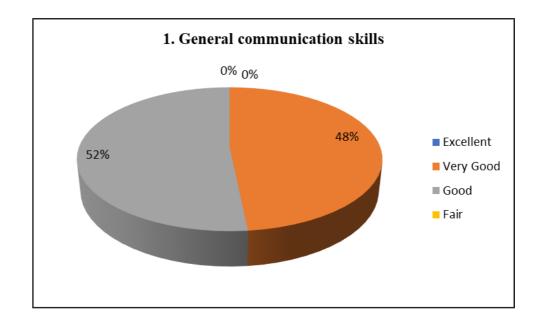




EMPLOYERS FEEDBACK REPORT

1. General Communication Skills

Attributes	Percentage of responses
Excellent	0%
Very Good	48%
Good	52%
Fair	0%



KUMBAKONAM - 612 001



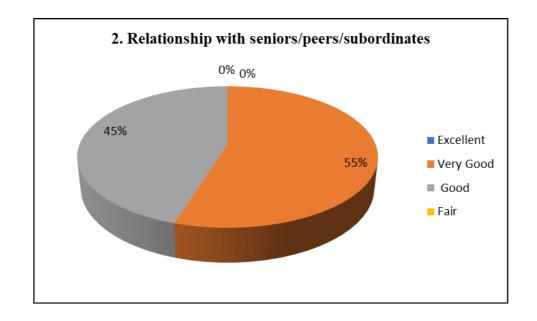


0435 - 2401391



2. Relationship with seniors/peers/subordinates

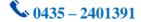
Attributes	Percentage of responses
Excellent	0%
Very Good	55%
Good	45%
Fair	0%



KUMBAKONAM - 612 001



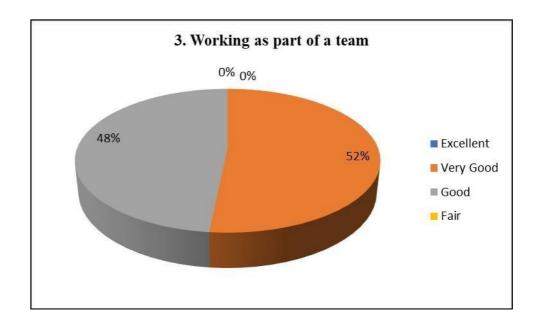






3. Working as part of a team

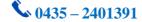
Attributes	Percentage of responses
Excellent	0%
Very Good	52%
Good	48%
Fair	0%



KUMBAKONAM - 612 001



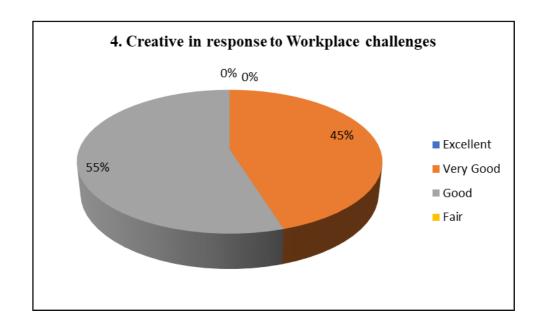






4. Creative in response to Workplace challenges

Attributes	Percentage of responses
Excellent	0%
Very Good	45%
Good	55%
Fair	0%



KUMBAKONAM - 612 001



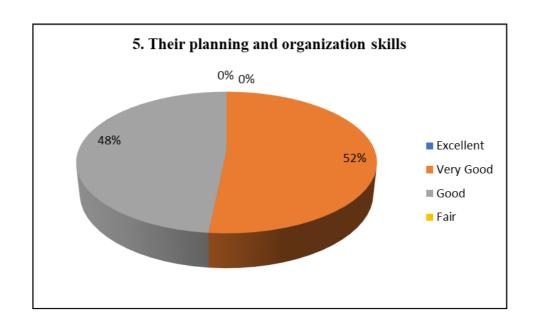


0435 - 2401391



5. Their planning and organization skills

Attributes	Percentage of responses
Excellent	0%
Very Good	52%
Good	48%
Fair	0%



KUMBAKONAM - 612 001





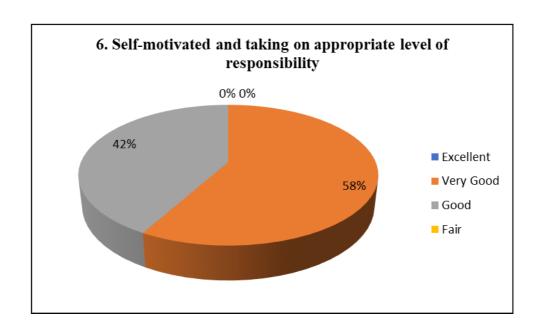


Estd. 1963



6. Self-motivated and taking on appropriate level of responsibility

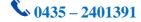
Attributes	Percentage of responses
Excellent	0%
Very Good	58%
Good	42%
Fair	0%



KUMBAKONAM - 612 001









7. Ability to manage/leadership qualities

Attributes	Percentage of responses
Excellent	0%
Very Good	55%
Good	42%
Fair	3%



KUMBAKONAM - 612 001



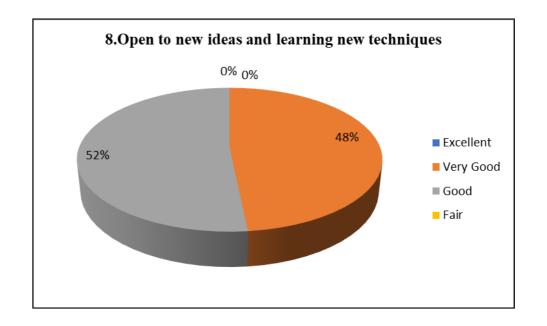






8. Open to new ideas and learning new techniques

Attributes	Percentage of responses
Excellent	0%
Very Good	48%
Good	52%
Fair	0%



KUMBAKONAM - 612 001



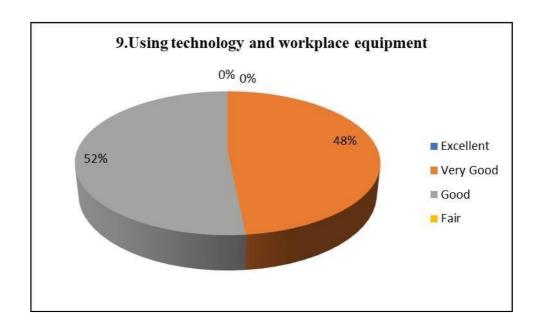






9. Using technology and workplace equipment

Attributes	Percentage of responses
Excellent	0%
Very Good	48%
Good	52%
Fair	0%



KUMBAKONAM - 612 001



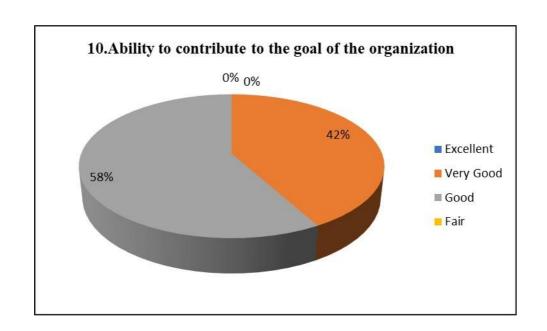


 \bigcirc 0435 - 2401391



10. Ability to contribute to the goal of the organization

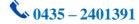
Attributes	Percentage of responses
Excellent	0%
Very Good	42%
Good	58%
Fair	0%



KUMBAKONAM - 612 001



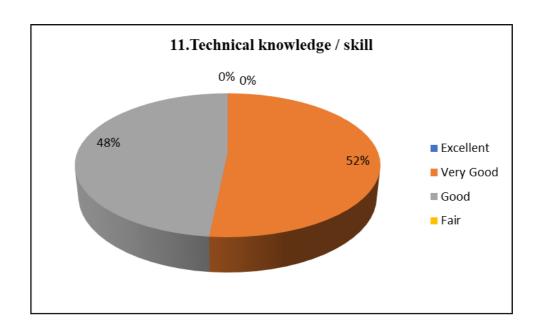






11. Technical knowledge / skills

Attributes	Percentage of responses
Excellent	0%
Very Good	52%
Good	48%
Fair	0%



KUMBAKONAM - 612 001



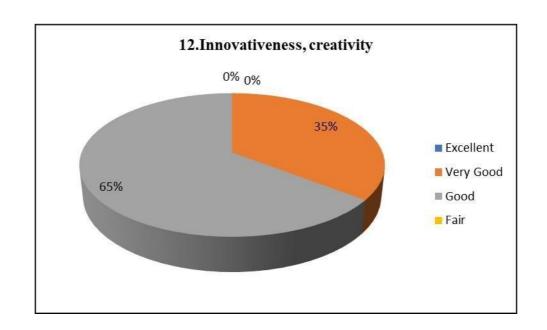






12. Innovativeness, creativity

Attributes	Percentage of responses
Excellent	0%
Very Good	35%
Good	65%
Fair	0%



KUMBAKONAM - 612 001



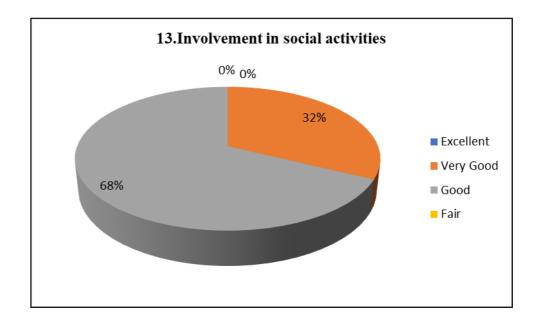






13. Involvement in social activities

Attributes	Percentage of responses
Excellent	0%
Very Good	32%
Good	68%
Fair	0%



KUMBAKONAM - 612 001



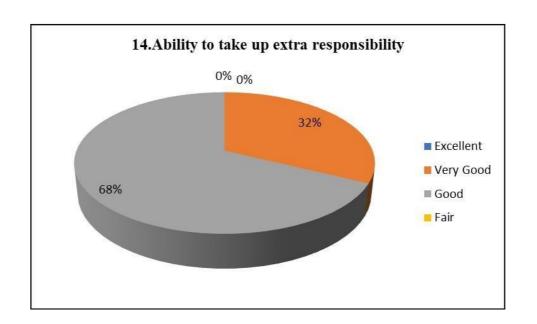






14. Ability to take up extra responsibility

Attributes	Percentage of responses
Excellent	0%
Very Good	42%
Good	58%
Fair	0%



KUMBAKONAM - 612 001





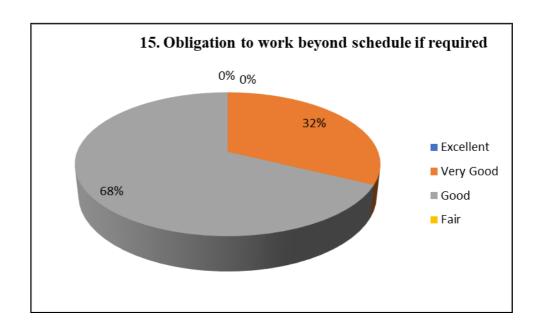




15. Obligation to work beyond schedule if required

Estd. 1963

Attributes	Percentage of responses
Excellent	0%
Very Good	32%
Good	68%
Fair	0%



Co-ordinator
Internal Quality Assurance Cell (IQAC)
Govt. College for Women (A)
Kumbakonam- 612 001